

## State of Florida DEPARTMENT OF VETERANS' AFFAIRS Division of Administration and Public Information

11351 Ulmerton Road, Suite #311-K Largo, FL 33778-1630 Phone: (727) 518-3202 Fax: (727) 518-3407 Ron DeSantis Governor Ashley Moody Attorney General Jimmy Patronis Chief Financial Officer Nikki Fried Commissioner of Agriculture

Daniel W. "Danny" Burgess, Jr. Executive Director

#### ADDENDUM NO. 1

### ITB NO. FDVA-ITB-20-022B ITB TITLE: "BALDWIN & COPAS TVs AND ACCESSORIES"

#### ISSUE DATE: FRIDAY, MAY 22<sup>ND</sup>, 2020

The following shall address questions, responses, additions, clarifications, and/or changes relative to **FDVA-ITB-20-022B**. The below questions, responses, additions, clarifications, changes, and/or attachment(s) shall amend **FDVA-ITB-20-022B**.

1) Vendor Question: In regards to this solicitation, can you please provide the exhibit A attachments in a new file. The ones attached to the solicitation are not legible in their current form?

FDVA Response: Attached to this Addendum No. 1 are Exhibit "A" and Exhibit "B".

Failure to file a protest within the time prescribed in Section 120.57(3), Florida Statutes, or failure to post the bond or other security required by law within the time allowed for filing a bond shall constitute a waiver of proceedings under Chapter 120, Florida Statutes. Any protest concerning this FDVA decision must be timely received by FDVA Agency Clerk at: Florida Department of Veterans' Affairs, Office of the General Counsel – Agency Clerk, The Capitol, Suite 2105, 400 South Monroe Street, Tallahassee, Florida 32399-0001.

<u>REMINDER:</u> Make sure to fully execute and include Solicitation No. FDVA-ITB-20-022B Form "4" Addendum Acknowledgment with complete bid package submission. Failure to do so may result in respondent bid being considered nonresponsive.

Solicitation No. FDVA-ITB-20-022B is revised to the extent specifically amended by this Addendum. Otherwise, all other terms, conditions, and provisions of Solicitation No. FDVA-ITB-20-022B remain in full force and effect.

As specified in Solicitation No. FDVA-ITB-20-022B, Respondents bids shall be delivered:

#### • PRIOR TO:

3:00 PM (local time), on Tuesday, June 9th, 2020

• <u>TO:</u>

Rodrigo Pasion Purchasing Specialist Florida Department of Veterans' Affairs Mary Grizzle State Office Building 11351 Ulmerton Road, Suite 311-K Largo, FL 33778-1630 Sincerely, Rodrigo Pasion Purchasing Specialist Florida Department of Veterans' Affairs

This section is intentionally left blank

## FDVA-ITB-20-022B "EXHIBIT A" EQUIPMENT SPECIFICATIONS

COPAS & BALDWIN TVs AND ACCESSORIES OR FDVA APPROVED EQUIVALENT

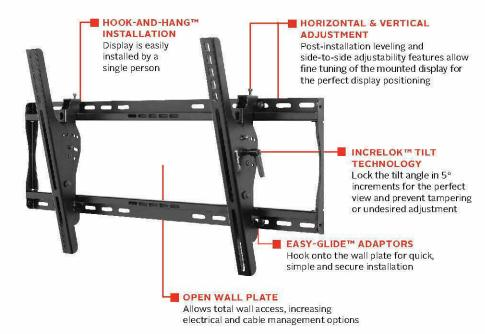


# **SMARTMOUNT**, TAG A5210A Universal Tilt Wall Mount

FOR 39" TO 75" DISPLAYS

The SmartMount® Universal Tilt Wall Mount series offers the most versatile installation features and mounting options. Horizontal and vertical adjustment abilities allow for post installation leveling and side-to-side positioning, making it easier than ever to find the perfect TV position. Lock the tilt angle at installation to prevent tampering or moving with the IncreLok™ tilt technology. Security screws provided in the ST650 models deter tampering and theft. The open wall plate design offers total wall access, increasing the electrical and cable management options. The display can now simply be installed by a single person with the Hook-and-Hang™ system. The Easy-Glide™ adaptors hook onto the wall plate for an overall quick, simple and secure installation.

- Universal mount fits displays with mounting patterns up to 742 x 405mm (29.21" W x 15.95" H) and accommodates up to 600 x 400mm VESA® patterns
- Adjustable 15° forward tilt and 5° backward tilt for finding the optimal viewing angle
- Easy-Grip<sup>™</sup> ratcheting handle locks tilt angle into place
- Up to 0.25" (6mm) of vertical adjustment on each universal display adaptor bracket for post-installation leveling and height adjustment fine-tuning
- Horizontal display adjustment up to 8.00" (203mm) for centering display on wall
- Includes all necessary wall and display attachment hardware
- Integrated security options available
- Design is UL listed and tested to four times stated load capacity
- For mounts requiring theft resistant hardware, installed with security tool (included), please purchase ST650
- For mounts requiring standard hardware, installed with a Philips screwdriver, please purchase ST650P





versatile viewing angles.



Comes in color packaging with included installation hardware and easy to follow instructions.



Please visit peerless-av.com/en-us/patents for patent information.



#### Model Numbers

All dimensions = inch (mm)

**ST650P** ST650

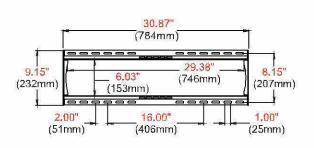
SmartMount® Universal Tilt Wall Mount for 39" to 75" Displays - Standard Models SmartMount® Universal Tilt Wall Mount for 39" to 75" Displays - Security Models

#### Product Specifications

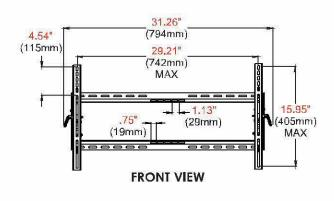
	DIMENSIONS (W x H x D)	PRODUCT WEIGHT	LOAD CAPACITY	FINISH	AVAILABLE COLORS
ST650(P)	31.26" x 16.89" x 2.62"-5.40" (794 x 429 x 67-137mm)	8.15lb (3.70kg)	175lb (79kg)	Scratch Resistant Fused Epoxy	Semi-Gloss Black

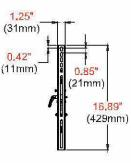
#### **Package Specifications**

	PACKAGE SIZE (W x H x		PACKAGE SHIP WEIGHT	PACKA	GE UPC CODE	PACKAGE CONTENTS	UNITS IN PACKAGE
ST650(P)	33.19″ x 2.95 (843 x 75 x		10.35lb (4.70kg)	ST650: ST650P:	735029235941 735029235965	Wall Mount, Wall and Display Installation Hardware, Installation Instructions	1
Accessories	ACC415: 4-pack Metal Stud Fastener Kit ACC309: Video Conference Shelf ACC-UCM: Universal AV Component Mount		ACC-WMVCS: ESHV models: IBA4-W:	ESHV models: AV Wall Shelves			

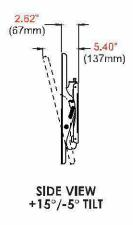








ADAPTOR BRACKET



#### Architect Specifications

The SmartMount® Tilt Wall Mount shall be a Peerless-AV model ST650(P) and shall be located where indicated on the plans. Assembly and installation shall be done according to instructions provided by the manufacturer.

Visit peerless-av.com to see the complete line of AV solutions from Peerless-AV, including outdoor displays, wireless, kiosks, digital audio, display mounts, projector mounts, carts/stands, and a full assortment of accessories.

2300 White Oak Circle Aurora, IL 60502 USA (800) 865-2112 (630) 375-5100 Fax: (800) 359-6500

Peerless-AV

Peerless-AV EMEA Unit 3 Watford Interchange Colonial Way, Watford Herts, WD24 4WP United Kingdom +44 (0) 1923 200100 Fax: +44 (0) 1923 200101

Peerless-AV Latin America Ave de las Industrias 413 Parque Industrial Escobedo Escobedo, N.L. Mexico 66062 +52 (81) 8384-8300 Fax: +52 (81) 8384-8360



© 2018 Peerless Industries, Inc. Peerless-AV® and SmartMount® are registered trademarks of Peerless Industries, Inc. All rights reserved.

## FDVA-ITB-20-022B "EXHIBIT B" EQUIPMENT SPECIFICATIONS

COPAS & BALDWIN TVs AND ACCESSORIES OR FDVA APPROVED EQUIVALENT

## A5210A does not need articulating function, but must tilt and accommodate 42" to 60" displays.



600 x 400mm

(23.62" x 15.75")

Í́́́́₩,

LEXKS Max Loa 125lb (57kg)

# Articulating Wall Arm FOR 39" TO 75" DISPLAYS 42" to 60" Range

The SmartMount<sup>®</sup> Articulating Wall Arm series offers the most versatile installation features and mounting options. The I-Shaped Adaptor plate's innovative design helps avoid blocking connections on back of display. Vertical adjustment ability allows for post installation leveling, making it easier than ever to find the perfect display position. With SA761PU, extend the display up to 26.60" (676mm) or fully-retract it to just 3.10" (79mm) from the wall for the perfect viewing position. The display can now simply be installed by a single person with the Hook-and-Hang<sup>™</sup> system. One-Touch<sup>™</sup> tilt technology offers +15°/-5° vertical tilt movement for the ideal viewing angle. Integrated cable management protects, contains and conceals cables for a clean installation.

- Universal mount accommodates 200 x 100 to 600 x 400mm VESA\* mounting patterns
- Retracts to hold display just 3.10" (79mm) from the wall
- ±90° of pivot allows for perfect display positioning
- Easy leveling ±5° after display installation
- Quick and easy, Hook-and-Hang™ oneperson installation
- Landscape or portrait mounting options increases display versatility
- Stylish wall plate covers create a finished look and are easy to install and remove
- Open wall plate design increases electrical and cable management options
- Removable cover for wall plate knockout included
- Includes all necessary wall and display attachment hardware
- Design is UL listed and tested to four times stated load capacity





Swivel, till, extend

or retract the display

for the perfect

viewing angle.



Integrated cable management keeps conds and cables but of the way.



A5210B

Comes in color packaging with included installation hardware and easy to follow instructions.



Please visit peedess-av.com/en-us/patents for patent information.





⊠ info@peerless-av.com <u>₹ pe</u>erless-av.com

#### Model Numbers

WARRANTY: Limited 5-year

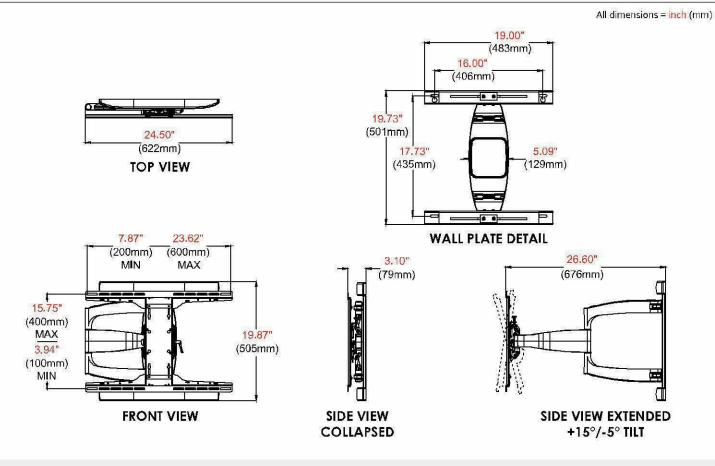
**SA761PU** SmartMount® Articulating Wall Arm for 39" to 75" Displays

#### **Product Specifications**

	DIMENSIONS (W x H x D)	PRODUCT WEIGHT	LOAD CAPACITY	FINISH	AVAILABLE COLORS
SA761PU	24.50" x 19.87" x 3.10"-26.60" (622 x 505 x 79-676mm)	24.5lb (11.1kg)	125lb (57kg)	Scratch Resistant Fused Epoxy	Semi-Gloss Black

#### **Package Specifications**

	PACKAGE SIZE (W x H x D)		PACKAGE SHIP WEIGHT	PACKAGE UPC CODE	PACKAGE CONTENTS	UNITS IN PACKAGE		
SA761PU	40.75" x 23.75" x 4.75" (1035 x 603 x 121mm)		33.6lb (15.2kg)	00735029266587	Wall Mount, Wall and Display Installation Hardware, Installation Instructions	1		
Accessories	ACCXT400: IBA4-W: IBA5-W: WSP756:	4-W: Easy Mount Recessed Low Voltage Cable Plate 5-W: Recessed Low Voltage Media Plate with Duplex Surge Suppressor						



#### Architect Specifications

The SmartMount® Articulating Wall Arm shall be a Peerless-AV model SA761PU and shall be located where indicated on the plans. Assembly and installation shall be done according to instructions provided by the manufacturer.

Visit peerless-av.com to see the complete line of AV solutions from Peerless-AV, including outdoor displays, wireless, kiosks, digital audio, display mounts, projector mounts, carts/stands, and a full assortment of accessories.

#### Peerless-AV 2300 White Oak Circle

Aurora, IL 60502 USA (800) 865-2112 (630) 375-5100 Fax: (800) 359-6500

#### Peerless-AV EMEA Unit 3 Watford Interchange Colonial Way, Watford Herts, WD24 4WP United Kingdom +44 (0) 1923 200100

Ave de las Industrias 413 Parque Industrial Escobedo Escobedo, N.L., Mexico 66062 +52 (81) 8384-8300 Fax: +44 (0) 1923 200101 Fax: +52 (81) 8384-8360

Peerless-AV Latin America

